Cable checking - email@glasmacher-electronic.de


# Measuring Head pr


Where is the cable problem? Where is the cable loose?

ATT 11

Measuring device

TGM






## Cable checking - email@glasmacher-electronic.de

#### Open the measuring device

- Check the terminal block: if you pushing the white lever down the cable is loose – please use ferrules or tin the stripped cable
- Check the cable grommet often the glue gets loose we recommend a special glue for TPE (for example Loctite)

# PLEASE DISCONNECT THE BATTERY IMMEDIATLY AFTER OPENING

## Cable checking - email@glasmacher-electronic.de



Because of repeated problems with the cable grommmet we changed it in early 2018 from glueing to clamping – please contact <u>email@glasmacher-electronic.de</u> so we can change for you in Germany or send you the metall clamp free of charge so you can change